

- 1.1.2inch (30.0mm) Matrix height.
- 2. Colors: Ultra White
- 3. Flat package and light weight.
- 4. Easy assembly.
- 5. High quality and low cost.
- 6. High reliable and intensity.
- 7.Low power requirement.
- 8. The product itself will remain within RoHS compliant version.

♦ Descriptions:

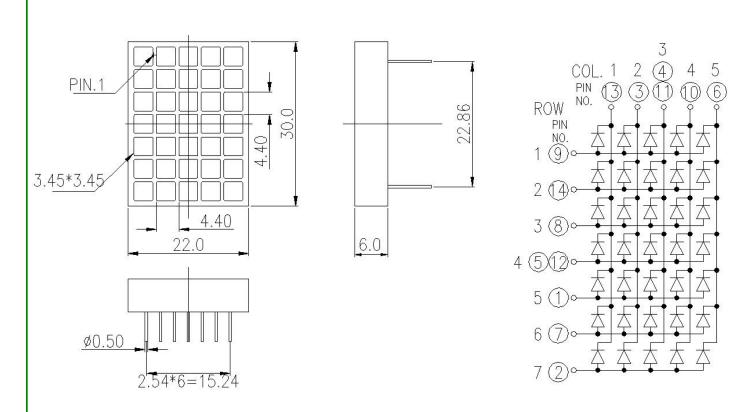
- 1. The DL-S34571 series is a large emitting area (3.0mm diameter) LED sources configured in a 35 dots 5*7 matrix array.
- 2. These displays provide excellent reliability in bright ambient light.
- 3. These devices are made with white dots and black surface.

♦ Applications:

- 1. Audio equipment.
- 2. Instrument panels.
- 3. Digital read out display.

Spec No: DL-S34571CWB Rev No: V.2 Date:Mar/10/2019 Page: 2 OF 6 HONGKONG DOUBLE LIGHT ELECTRONICS TECHNOLOGY CO., LIMITED





Model No.	Chip Material	Face Color	Descriptions
DL-S3471CWB	InGaN	Black	Row Cathode

NOTES: All dimensions are in millimeters (inches) tolerance are ±0.25mm (0.01inch) unless otherwise noted.

♦ Absolute Maximum Ratings at Ta=25°C

Parameters	Symbol	Max.	Unit	
Power Dissipation Per Segment	PD	90	mW	
Peak Forward Current Per Segment (1/10 Duty Cycle, 0.1ms Pulse Width)	IFP	100	mA	
Forward Current Per Segment	IF	25	mA	
Dating Linear From 50°C		0.4	mA/℃	
Reverse Voltage	VR	5	V	
Operating Temperature Range	Topr	-40°C to +80°C		
Storage Temperature Range	Tstg	-40°C to +85°C		
Soldering Temperature	Tsld	260°C for 5 Seconds		

♦ Electrical Optical Characteristics at Ta=25 °C

Parameters	Symbol	Min.	Тур.	Max.	Unit	Test Condition
Luminous Intensity	lv	60.0	120.0		mcd	IF=20mA (Note 1)
Luminous Intensity Matching Ratio (Segment To Segment)	I _{v-m}			2:1		IF=10mA
Chromaticity Coordinates	Х		0.30		nm	IF=20mA
	Υ		0.31		nm	IF=20mA (Note 2)
Forward Voltage	VF		3.3	4.00	٧	IF=20mA
Reverse Current	IR			50	μΑ	VR=5V

Notes:

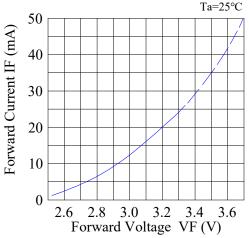
- 1. Luminous intensity is measured with a light sensor and filter combination that approximates the CIE eye-response curve.
- 2. The dominant wavelength (λd) is derived from the CIE chromaticity diagram and represents the single wavelength which defines the color of the device.

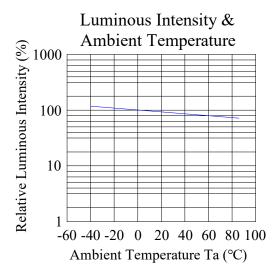
◆ Typical Electrical / Optical Characteristics Curves

(25°C Ambient Temperature Unless Otherwise Noted)

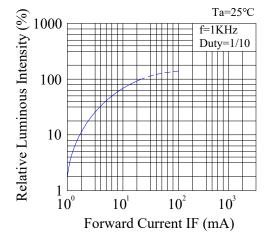
Spectrum Distribution Ta=25°C Signature Ta=25°C Signature Ta=25°C And Ta=25°C Signature Ta=25°C And Ta=25°C And Ta=25°C Wavelength \(\lambda \) p (nm)

Forward Current & Forward Voltage

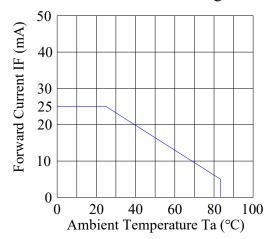




Luminous Intensity & Forward Current



Forward Current Derating Curve



Please read the following notes before using the datasheets:

1. Over-current-proof

Customer must apply resistors for protection, otherwise slight voltage shift will cause big current change (Burn out will happen).

- 2. Storage
 - 2.1 Do not open moisture proof bag before the products are ready to use.
 - 2.2 Before opening the package, the LEDs should be kept at 30°C or less and 90%RH or less.
- 2.3 The LEDs should be used within a year.
- 2.4 After opening the package, the LEDs should be kept at 30°C or less and 70%RH or less.
- 3. Soldering Condition
 - 3.1 Pb-free solder temperature profile.
 - 3.2 Reflow soldering should not be done more than two times.
- 4. Soldering Iron

Each terminal is to go to the tip of soldering iron temperature less than 260°C for 5 seconds within once in less than the soldering iron capacity 25W. Leave two seconds and more intervals, and do soldering of each terminal. Be careful because the damage of the product is often started at the time of the hand solder.

5. Repairing

Repair should not be done after the LEDs have been soldered. When repairing is unavoidable, a double-head soldering iron should be used. It should be confirmed beforehand whether the characteristics of the LEDs will or will not be damaged by repairing.

Spec No: DL-S34571CWB Rev No: V.2 Date:Mar/10/2019 Page: 6 OF 6 HONGKONG DOUBLE LIGHT ELECTRONICS TECHNOLOGY CO.,LIMITED